THE DENTAL SOLUTIONS COMPANY™



## Sim Intego - Your individual workstation Configuration examples

www.dentsplysirona/clinics



## Dentsply Sirona – Quality made in Germany

We don't want to just satisfy our customers, we want to impress them. This is why quality, performance, and service are key for us. Dentsply Sirona simulation units combine high quality with real innovations that perceptibly enhance the teaching environment.

### Reliability and durability

High quality



Robust materials and precise, elaborate quality tests make our simulation units extremely reliable with an above-average service life.



The materials used – robust, shapeable plastics on the outside, solid steel and aluminum components on the inside meet the demands of a premium product.



High standards

Dentsply Sirona is a technology leader with more than 130 years of innovation history. Our engineers and scientists in Research & Development not only pay close attention to innovation, but also quality.

### Future-proof design

At the Dentsply Sirona innovation center, future trends are anticipated and products are prepared to be equipped for the technology demands of the future.

# Flexibility to suit your individual needs and requirements

Based on the very successful Dentsply Sirona treatment center Intego, we developed the Sim Intego. It enables students in pre-clinical education to learn from the very start in a more realistic environment. All dental procedures can be simulated under ergonomic conditions.

### Future-proof

Sim Intego incorporate Dentsply Sirona's long-term expertise and technology Made in Germany making the simulation units extremely robust and reliable.

### Cost-effective

Dentsply Sirona offers you an overall concept tailored to your budget framework. Individual choice of configurations and high quality materials ensure an optimal price-performance ratio.

### Proven components

Using the identical proven components of the treatment center Intego as well in the Sim Intego is beneficial for: Students: simulation close to reality Tech Service: similar maintenance and service procedures Spare parts management: using the same stock





### How to use this brochure

This brochure should just give you an idea of configuration possibilities on different price levels. You can mix and match most of the options to create your ideal simulation unit. Consult the list at the end of the brochure to get an overview of all your options.

## Example: A

This configuration gives an example of a simple, but fully functional setup. There are many more possibilities to configure a Sim Intego in this price segment – please have a look at the list of options.



## This configuration example A includes:

Standard unit see description on page 7

### Ŧ

### Individual Configuration

- Delivery arm for dentist element: not height-adjustable
- Suction device: HVE
- Operating light: LEDlight (LED technology)
- Dentist element: 3-way syringe, 2 turbine hoses (with light)
- Height adjustment for phantom: Rod and rail
- Phantom head: Frasaco PK-1, Face mask P-6 GM
- Dentition: Frasaco AG-3 DA

## Configuration A with self-sufficient water system

Using fresh water bottle for the instruments and an extra container for waste water.

### Benefits

No need to connect to city water, no need of a suction system.

## Example: B

This configuration gives an example of a medium-priced setup: the manual height adjustment is more comfortable including a foot pedal for adjustment of the height of the torso. For customers who want to add a monitor and phantom locally, we provide the necessary interfaces. There are many more possibilities to configure a Sim Intego in this price segment – please have a look at the list of options.





### Standard unit

see description on page 7



### Individual Configuration

- Delivery arm for dentist element: not height-adjustable
- Suction device: HVE and Saliva Ejector
- Operating light: LEDview Plus (LED technology)
- Dentist element: 3-way syringe, 2 turbine hoses (with light)
- Height adjustment for phantom: Sirona height adjustment for phantom
- Simulation: Interface for Nissim simulator (ready for local assembly)
- VESA interface (ready to fit 3rd party monitor locally)

## Example: C

This configuration gives an example of a setup offering even more comfort: the support arm of the dentist element is height adjustable and the fully fledged assistant element on a separate support arm is ideal to practice 4-handed treatment. There are many more possibilities to configure a Sim Intego in this price segment - please have a look at the list of options.



This configuration example C includes:

Standard unit see description on page 7

### Individual Configuration

- Delivery arm for dentist element: height-adjustable
- Dentist element : Sprayvit, 2 turbine hoses (with light)
- Separate support arm for assistant element
- Assistant element: HVE, Saliva Ejector
- Operating light: LEDview Plus (LED technology)
- Dentsply Sirona height adjustment for phantom
- Phantom head: Phantom Head PK-2
- Dentition: Frasaco AG-3 DA, Face mask P-6 GM

### Including instruments as depicted:

**Dentist element:** Sprayvit, 2 x BL ISO motor, turbine hose (with light), ultrasonic scaler Sirosonic L

Assistant element: Sprayvit, Satelec Curing Light, HVE, Saliva Ejector



## Your individual configuration

Room Layout: Sim Intego can be set up in a single, line or group formation. It can be installed under a bench.

### Standard Unit includes

### Standard Unit

### A: Junction Box

With manual phantom head adjustment and color RAL 9016 Traffic White

### B. Dentist element

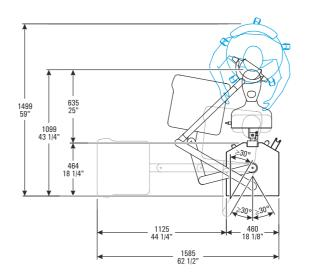
• With hanging hoses (TS)\* • Water and air can be adjusted by control knobs • Standard dentist element are prepared for one syringe and two air instruments

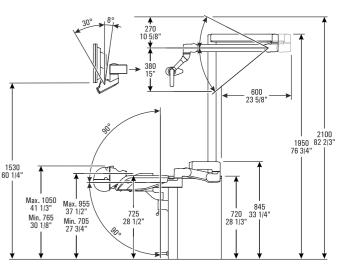
### Equipped with:

- Power supply
- Air/water filter system
- Air/water pressure regulation valves
- One main switch to control water / air and power
- Manual height adjustment
- Hanger for suction device
- Pneumatic foot control

\* Continental Style (CS) is not possible with the Sim Intego

Room Layout: Sim Intego can be set up in a single, line or group formation. It can be installed under a bench.





## Flexible adjustment of the phantom head

The phantom head can be easily positioned for an ergonomic working posture.

### Vertical Inclination of the phantom head

for ergonomic practice in all treatment positions


10° for easier access to lower jaw

neutral position










### Horizontal inclination of the phantom head

for ergonomic practice in all treatment positions 75° to the left

neutral position

75° to the right



### Horizontal inclination of the phantom

for ergonomic practice in all treatment positions





### Height adjustment

Height of incisal point to floor: 800 mm (with horizontal torso) Maximum working height: incisal point to floor approx. 960 mm





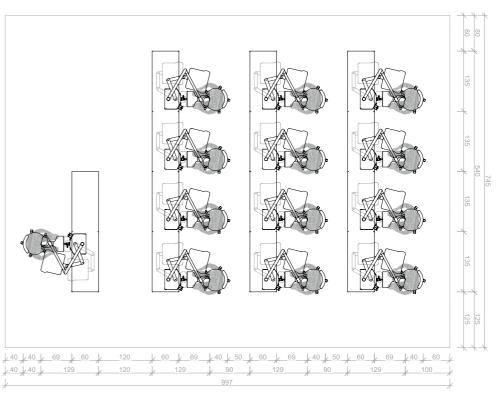




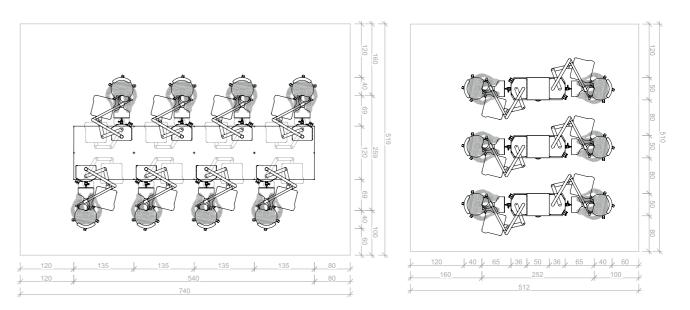
range of adjustment: 370 mm

## Examples of different layouts

Sim Intego can be set up as a bench or standalone solution considering the available space and desired teaching concept.



Bench solution, classroom-setup



Bench solution, setup for more collaborative learning

Standalone solution

## Your individual options

### Height adjustments (all manual)





Interface for local solutions of height adjustment and phantom

Rod and Rail







Sirona Height Adjustment

additional foot pedal)

(comfortable adjustment with

No phantom, ready for local solutions

Frascao phantom (head with or without torso)

Interface for Nissim phantom, ready for local solution

### Frasasco phantom heads



PK-1 • without articulating jaw assembly

• fits only with Frasaco jaw models



PK-2 • allows simulating anatomically correct jaw movements • fits with jaw models of various manufactures



Face mask with integrated water drainage system





Holder 2 Holder 1 Standard 3-way High-speed handpiece syringe Sprayvit E Motor BL E, 3-way syringe Motor BL ISO E

Fully-fledged dentist element on separate support arm (height-adjustable or not heightadjustable)

### Assistent element





No suction


Only Saliva ejector



Holder 1	Holder 2	Holder 3	Holder 4
Sprayvit E	Additional spray aspirator	Spray aspirator	Saliva ejector
3-way syringe	Mini LED curing light		

for 4-handed treatment

Fully-fledged assistant element on separate support arm - ideal



Holder 1	Holder 2	Holder 3	Holder 4
Sprayvit E	Additional spray aspirator	Spray aspirator	Saliva ejector
3-way syringe	Mini LED curing light		

### The following instrument position assignments are possible:

Holder 3	Holder 4	Holder 5	Holder 6
High-speed nandpiece	High-speed handpiece	Sirosonic L scaler	Intraoral camera: Sirocam F/AF/ AF+
Motor BL E, Motor BL ISO E	Motor BL E, Motor BL ISO E	Mini LED curing light	
	Sirosonic L scaler	Intraoral camera: Sirocam F/AF	



Only HVE

HVE and Saliva ejector

The following instrument position assignments are possible:

## Your individual options

Here you can view the complete list of individual options, and a checklist of what is included with basic units.

### Sim Intego

Dentist element	
Support arm	
not height-adjustable	
height-adjustable	
Instruments	
Syringe Sprayvit E with LED light	
3-way standard syringe	
1 <sup>st</sup> Motor BL E	
1 <sup>st</sup> Motor BL ISO E	
2 <sup>nd</sup> Motor BL E*	
2 <sup>nd</sup> Motor BL ISO E*	
Turbine hose (for light turbines)	
Turbine hose (for Borden)	
Ultrasonic SiroSonic L	
Intra-oral camera SiroCam F	
Intra-oral camera SiroCam AF	
Integrated USB interface	
Accessories	
Silicone handles	
Silicone mat	

\* Sim Intego can be equipped with max. 2 motors

Assistant element	Assistant	element
-------------------	-----------	---------

No assistant element/suction	
Storage for HVE and Saliva Ejector	
HVE and Saliva ejector, without automatic activation	
HVE, without automatic activation	
Saliva ejector, without automatic activation	
HVE and Saliva ejector, w. automatic activation	
HVE, with automatic activation	
Saliva ejector, with automatic activation	
Assistant Element Comfort	
Syringe Sprayvit E	
Light for Sprayvit E	
3-way standard syringe	
HVE	
2 <sup>nd</sup> HVE	
Saliva ejector	
Accessories	
Silicone mat	

Disposal system	
No suction	
Standard wet suction	
Position selector valve for wet suction	
Automatic separator	
Air Venturi	
Above-floor installation of supply lines	

<ul> <li>Included in basic uni</li> <li>Option</li> </ul>	t

Supply system	
Fresh water bottle	
Connection to city water	
Simulation	
Height adjustment	
Dentsply Sirona height adjustment	
Rod and Rail	
Phantom head on rod and rail	
Phantom head and torso on rod and rail	
Without simulator	
ncline adjustment/Torso	
Without incline adjustment	
Nissim-Interface	
Sirona Incline adjustment with torso	
Torso Frasaco P-TK 99-002	
Phantom head	
Frasaco PK-1	
Frasaco PK-2	
Dentition	
Frasaco AG-3 DA	
Frasaco ANA-4 DAF	
No dentition	
Frasaco AG-3	
Frasaco ANA-4	
Face mask/Drainage system	
Mask Standard without Drainage P-6 GM	
Mask with drainage via saliva ejector hose P-G IW 99-001	
Mask with drainage to extra bottle P-6 GM1L SET	
Without Mask	
Accessories	
Eyes	
Ears	
LED Operating Light	
_EDview Plus	
_EDlight	
Without operating light	

Monitor / Multimedia	
Interface for Monitor	
Monitor 22" AC	
Cable Set	
Sivision digital HDMI 10 m	
Sivision digital HDMI 5 m	

## You have not found what you are looking for?

Sim Intego offers extremely many, but not endless configurations.

### More Options

For additional options and even more individual configurations Dentsply Sirona offers the upgradeabel and expandable **Sim Modular** featuring for example motorized height adjustment of the phantom, integrated disinfection system or the possibility to integrate a ZEISS microscope).

### Optimized space

If you want to attach your simulation unit to a (local) table, we offer Sim Bench.

### Optimized space and functionality

If you want to train dental and dental technicians procedures on the same work station Sim Multi Bench could be the right choice for you.



## Dentsply Sirona Clinic Success Stories

### Success starts with the right partne

Since Dentsply Sirona began, we have helped almost 1000 universities, clinics and hospitals all over the world design and build completely new wards and facilities. We've managed hundreds of equipment upgrades and exchanges and helped many satisfied customers go digital. Wherever you are in the world, when you're ready to talk to the right person to help you plan your new dental clinic or hospital ward, Dentsply Sirona is standing by to enable you to realize your vision.

> For more references visit our website: www.sirona.clinic and watch the latest videos on our YouTube Channel: www.youtube.com/user/sironatube







### **Procedural Solutions**

Preventive Restorative Orthodontics Endodontics Implants Lab

### **Enabling Technologies**

CAD/CAM Imaging Treatment Centers Instruments



### **Dentsply Sirona**

Sirona Dental Systems GmbH Fabrikstraße 31, 64625 Bensheim, Germany dentsplysirona.com

THE DENTAL SOLUTIONS COMPANY™